

# CloudEngine S5732-H Series Hybrid Optical-Electrical Switches

CloudEngine S5732-H series hybrid optical-electrical switches are brand-new 10GE access switche that provides 24-port (optical) + 24-port (electrical) ports, and provides four 25GE and two 40GE ports, or two 100GE uplink ports and one extended slot.

#### Introduction

CloudEngine S5732-H hybrid optical-electrical switch is brand-new full-10GE switch developed by Huawei for the Wi-Fi 6 era. The CloudEngine S5732-H builds on Huawei's unified Versatile Routing Platform (VRP) and boasts various IDN features. For example, the integrated wireless AC capabilities can manage up to 1,024 wireless APs; the free mobility feature ensures consistent user experience; the VXLAN functionality implements network virtualization; and built-in security probes support abnormal traffic detection, threat analysis even in encrypted traffic, and network-wide threat deception. The S5732-H series optical/electrical hybrid switche provides independent optical/electrical working mode and optical/electrical synergy working mode. It can work as aggregation switch for medium- and large-sized campus networks, access switch in small- and micro-sized data centers, and supports long-distance access for Wi-Fi 6 AP.

### **Product Overview**

## Models and Appearances

The following models are available in the CloudEngine S5732-H series.

Models and Appearances	Description	
	<ul> <li>24 x 10GE SFP+, 24 x 100M/1G/2.5G/5G/10G Base-T Ethernet ports, 4 x 1/10/25GE SFP28 + 2 x 40GE QSFP+ or 2 x 100GE QSFP28 ports</li> <li>One extended slot</li> </ul>	
CloudEngine S5732-H48XUM2CC	• PoE++	
	• 1+1 power backup	
	Forwarding performance: 490 Mpps	
	Switching capacity*: 1.76 Tbps/2.4 Tbps	

Note: The value before the slash (/) refers to the device's switching capability, while the value after the slash (/) means the system's switching capability.

#### Subcards

The following table lists the subcards applicable to the CloudEngine S5732-H.

Technical specifications of the subcards applicable to the CloudEngine S5732-H series

Subcards Technical Specifications Applied Switch Mo	del
---	-----

Subcards	Technical Specifications	Applied Switch Model
S7X08000	<ul> <li>8*10GE SFP+ or 2*25GE SFP28(only 0 and 1 port) interface</li> <li>Operating temperature: 0°C to 45°C (32°F to 113°F)</li> <li>Relative humidity: 5% to 95%</li> <li>Storage temperature: -40°C to +70°C (-40°F to +158°F)</li> <li>Note: The 8*10GE SFP+ subcard works as 8*10GE SFP+ by default, and can be changed to 2*25GE SFP28 as required.</li> </ul>	CloudEngine S5732- H48XUM2CC
S7Y08000	<ul> <li>8*25GE/10GE/GE SFP28 interfaces</li> <li>Operating temperature: 0°C to 45°C (32°F to 113°F)</li> <li>Relative humidity: 5% to 95%</li> <li>Storage temperature: -40°C to +70°C (-40°F to +158°F)</li> </ul>	CloudEngine S5732- H48XUM2CC

## Fan Models

The following table lists the fan module applicable to the CloudEngine S5732-H.

Technical specifications of the fan module applicable to the CloudEngine S5732-H series

Fan Module	Technical Specifications	Applied Switch Model
FAN-031A-B	<ul> <li>Dimensions (W x D x H): 40 mm x 100.3 mm x 40 mm</li> <li>Number of fans: 1</li> <li>Weight: 0.1 kg</li> <li>Maximum power consumption: 21.6 W</li> <li>Maximum fan speed: 24500±10% revolutions per minute (RPM)</li> <li>Maximum wind rate: 31 cubic feet per minute (CFM)</li> <li>Hot swap: Supported</li> </ul>	CloudEngine S5732- H48XUM2CC

# **Power Supply**

The following table lists the power supplies applicable to the CloudEngine S5732-H.

Technical specifications of the power supplies applicable to the CloudEngine S5732-H series

Power Module	Technical Specifications	Applied Switch Model
PAC600S56-CB	<ul> <li>Dimensions (H x W x D): 40 mm x 90 mm x 215 mm (1.6 in. x 3.5 in. x 8.5 in.)</li> <li>Weight: 1.1 kg (2.43 lb)</li> <li>Rated input voltage range:         <ul> <li>100 V AC to 130 V AC; 50/60 Hz</li> <li>100 V AC to 240 V AC, 50/60 Hz</li> <li>240 V DC</li> </ul> </li> <li>Maximum input voltage range:</li> </ul>	CloudEngine S5732-H48XUM2CC

Power Module	Technical Specifications	Applied Switch Model
	- 90 V AC to 290 V AC, 45 Hz to 66 Hz	
	- 190 V DC to 290 V DC	
	Maximum input current:	
	- 100 V AC to 130 V AC: 8 A	
	- 100 V AC to 240 V AC: 8 A	
	- 240 V DC: 4 A	
	Rated output current:	
	- 100 V AC to 130 V AC input: 5.36 A	
	- 200-240 V AC and 240 V DC input: 10.72 A	
	Rated output voltage: 56 V	
	Rated output power:	
	- 100 V AC to 130 V AC input:	
	· Total power: 300 W	
	<ul> <li>200 V AC to 240 V AC input and 240 V DC input:</li> </ul>	
	· Total power: 600 W	
	Hot swap: Supported	
· · · · · · · · · · · · · · · · · · ·	<ul> <li>Dimensions (H x W x D): 40 mm x 90 mm x 215 mm (1.6 in. x 3.5 in. x 8.5 in.)</li> <li>Weight: 1.1 kg (2.43 lb)</li> </ul>	CloudEngine S5732- H48XUM2CC
	Rated input voltage range:	
	- 100 V AC to 130 V AC, 50/60 Hz	
PAC1000S56-DB	<ul> <li>200 V AC to 240 V AC, 50/60 Hz</li> </ul>	
	- 240 V DC	
	Maximum input voltage range:	
	<ul> <li>90 V AC to 290 V AC, 45 Hz to 65 Hz</li> </ul>	
	- 190 V DC to 290 V DC	
	Input current:	
	- 100 V AC to 130 V AC: 12 A	
	- 200 V AC to 240 V AC: 8 A	
	- 240 V DC: 8 A	
	Maximum output current:	
	- 100 V AC to 130 V AC input: 16.08 A	
	<ul> <li>200 V AC to 240 V AC input and 240 V DC input: 17.86 A</li> </ul>	
	Maximum output power:	
	<ul> <li>Total power: 900 W (100 V AC to 130 V AC input)/1000 W (200 V AC to 240 V AC input and 240 V DC input)</li> </ul>	
	Hot swap: Supported	

CloudEngine S5732-H series hybrid optical/electrical switch supports PoE. It has two power module slots, each of which can have a 1000 W PoE power module installed.

The following table lists its power supply configurations.

Model	Power Module 1	Power Module 2	Available PoE Power	Maximum Number of Ports (Fully Loaded)
S5732- H48XUM2C C	1000 W AC (220 V) 1000 W DC	_	598 W	<ul> <li>802.3af (15.4 W per port): 24</li> <li>802.3at (30 W per port): 19</li> <li>802.3bt (60 W per port): 9</li> </ul>
	1000 W AC (110 V)	_	503 W	<ul> <li>802.3af (15.4 W per port): 24</li> <li>802.3at (30 W per port): 16</li> <li>802.3bt (60 W per port): 8</li> </ul>
	1000 W AC (220 V) 1000 W DC	1000 W AC (220 V) 1000 W DC	1440 W	<ul> <li>802.3af (15.4 W per port): 24</li> <li>802.3at (30 W per port): 24</li> <li>802.3bt (60 W per port): 24</li> </ul>
	1000 W AC (110 V) 1000 W DC	1000 W AC (110 V)	1358 W	<ul> <li>802.3af (15.4 W per port): 24</li> <li>802.3at (30 W per port): 24</li> <li>802.3bt (60 W per port): 22</li> </ul>
	600 W AC (220 V)	_	218 W	<ul><li>802.3af (15.4 W per port): 14</li><li>802.3at (30 W per port): 7</li></ul>
	600 W AC (220 V)	600 W AC (220 V)	788 W	<ul><li>802.3af (15.4 W per port): 24</li><li>802.3at (30 W per port): 24</li></ul>
	1000 W AC (220 V) 1000 W DC	600 W AC (220 V)	1168 W	<ul><li>802.3af (15.4 W per port): 24</li><li>802.3at (30 W per port): 24</li></ul>

# **Product Features and Highlights**

#### **Innovative Optical/Electrical Hybrid Access**

• The S5732-H series hybrid optical&electrical switch provides industry-leading 10GE port density, switching capacity, and packet forwarding rate. A single switch supports 24 10GE SFP+ and 24 100M/1G/2.5G/5G/10G Base-T auto-sensing ports to meet the requirement of hybrid access. For example, an optical port can be connected to an access switch, the electrical port connects to a Wi-Fi 6 AP or other wired terminals. It can support 1G/10G/25G/40G/100G optical uplink ports, provides one extended slot to support 8\*10GE or 8\*25GE subcards, meets various device interconnection requirements and can be seamlessly integrated into the existing network.

#### Long-distance PoE++ power supply

- When the hybrid optical/electrical switch is used together with hybrid cables, the switch provides 60 W PoE++ power supply at a maximum distance of 300 m based on optical port-electrical port synergy, meeting the power supply requirements of devices (such as Wi-Fi 6 APs and cameras) with a distance of more than 100 m. This reduces the purchase and deployment costs of switches, this feature makes Wi-Fi 6 AP deployment more flexible. In addition, optical fiber-based data transmission can provide up to 10 Gbit/s access capability for access devices, meeting the high-speed uplink requirements of Wi-Fi 6 APs.
- When the bandwidth of access devices (such as APs and switches) increases in the future, you only need to replace the optical module to quickly upgrade the bandwidth (for example, from 10 Gbit/s to 25 Gbit/s, 40 Gbit/s, or 100 Gbit/s). No repeated cabling is required, maximizing customers' investment in physical network construction.

#### **Enabling Networks to Be More Agile for Services**

• CloudEngine S5732-H has a built-in high-speed and flexible processor chip. The chip's flexible packet processing and traffic control capabilities can meet current and future service requirements, helping build a highly scalable network.

- In addition to capabilities of traditional switches, the CloudEngine S5732-H provides open interfaces and supports userdefined forwarding behavior. Enterprises can use the open interfaces to develop new protocols and functions independently or jointly with equipment vendors to build campus networks meeting their own needs.
- CloudEngine S5732-H series switches, on which enterprises can define their own forwarding models, forwarding behavior, and lookup algorithms. Microcode programmability makes it possible to provide new services within six months, without the need of replacing the hardware. In contrast, traditional ASIC chips use a fixed forwarding architecture and follow a fixed forwarding process. For this reason, new services cannot be provisioned until new hardware is developed to support the services one to three years later.

#### **Delivering Abundant Services More Agilely**

- This CloudEngine S5732-H provides the integrated WLAN AC(native AC) function that can manage 1,024 APs, reducing the costs of purchasing additional WLAN AC hardware and breaking the forwarding performance bottleneck of an external WLAN AC. With this switch series, customers can stay ahead in the high-speed wireless era.
- With the unified user management function, the CloudEngine S5732-H authenticates both wired and wireless users, ensuring a consistent user experience no matter whether they are connected to the network through wired or wireless access devices. The unified user management function supports various authentication methods, including 802.1x, MAC address, and Portal authentication, and is capable of managing users based on user groups, domains, and time ranges. These functions visualize user and service management and boost the transformation from device-centric management to user experience-centric management.
- The CloudEngine S5732-H provides excellent quality of service(QoS) capabilities and supports queue scheduling and congestion control algorithms. Additionally, it adopts innovative priority queuing and multi-level scheduling mechanisms to implement fine-grained scheduling of data flows, meeting service quality requirements of different user terminals and services.

Note: The CloudEngine S5732-H can manage 16 APs by default . You can purchase licenses for more AP management on demand.

#### **Providing Fine Granular Network Management More Agilely**

- The CloudEngine S5732-H uses the Packet Conservation Algorithm for Internet(iPCA) technology that changes the traditional method of using simulated traffic for fault location. iPCA technology can monitor network quality for any service flow anywhere and anytime, without extra costs. It can detect temporary service interruptions in a very short time and can identify faulty ports accurately. This cutting-edge fault detection technology turns "extensive management" to "fine granular management."
- The CloudEngine S5732-H supports Two-Way Active Measurement Protocol(TWAMP) to accurately check any IP link and obtain the entire network's IP performance. This protocol eliminates the need of using a dedicated probe or a proprietary protocol.
- The CloudEngine S5732-H supports SVF and functions as a parent switch. With this virtualization technology, a physical network with the "Small-sized core/aggregation switches + Access switches + APs" structure can be virtualized into a "super switch", greatly simplifying network management.
- With the Easy Deploy function, the CloudEngine S5732-H manages access switches in a similar way an AC manages APs. In deployment, access switches and APs can go online with zero-touch configuration. In the Easy Deploy solution, the Commander collects topology information about the connected clients and stores the clients' startup information based on the topology. Clients can be replaced with zero-touch configuration. The Commander can deliver configurations and scripts to clients in batches and query the delivery results. In addition, the Commander can collect and display information about power consumption on the entire network.

#### **Comprehensive VPN Technologies**

- The CloudEngine S5732-H supports the MPLS function, and can be used as access devices of high-quality enterprise leased line.
- The CloudEngine S5732-H allows users in different VPNs to connect to the same switch and isolates users through multiinstance routing. Users in multiple VPNs connect to a provider edge (PE) device through the same physical port on the switch, which reduces the cost on VPN network deployment.

#### Flexible Ethernet Networking

• In addition to traditional Spanning Tree Protocol (STP), Rapid Spanning Tree Protocol (RSTP), and Multiple Spanning Tree Protocol (MSTP), the CloudEngine S5732-H supports Huawei-developed Smart Ethernet Protection (SEP) technology and the latest Ethernet Ring Protection Switching (ERPS) standard. SEP is a ring protection protocol specific to the Ethernet link layer, and applies to various ring network topologies, such as open ring topology, closed ring topology, and cascading ring topology.

This protocol is reliable, easy to maintain, and implements fast protection switching within 50 ms. ERPS is defined in ITU-T G.8032. It implements millisecond-level protection switching based on traditional Ethernet MAC and bridging functions.

• The CloudEngine S5732-H supports Smart Link and Virtual Router Redundancy Protocol (VRRP), which implement backup of uplinks. One CloudEngine S5732-H switch can connect to multiple aggregation switches through multiple links, significantly improving reliability of access devices.

#### **Various Security Control Methods**

- The CloudEngine S5732-H supports 802.1x authentication, MAC address authentication, Portal authentication, and hybrid authentication, and can dynamically delivery user policies such as VLANs, QoS policies, and access control lists (ACL). It also supports user management based on user groups.
- The CloudEngine S5732-H provides a series of mechanisms to defend against DoS and user-targeted attacks. DoS attacks are targeted at switches and include SYN flood, Land, Smurf, and ICMP flood attacks. User-targeted attacks include bogus DHCP server attacks, IP/MAC address spoofing, DHCP request flood, and change of the DHCP CHADDR value.
- The CloudEngine S5732-H sets up and maintains a DHCP snooping binding table, and discards the packets that do not match the table entries. You can specify DHCP snooping trusted and untrusted ports to ensure that users connect only to the authorized DHCP server.
- The CloudEngine S5732-H supports strict ARP learning, which prevents ARP spoofing attackers from exhausting ARP entries.
- The CloudEngine S5732-H supports Media Access Control Security (MACsec-256) with uplink ports (4\*25GE SFP28 +2\*40GE QSFP+ or 2\*100GE QSFP28), and subcards (8\*10GE SFP+ subcard, 8\*25G SFP28 subcard). It provides identity authentication, data encryption, integrity check, and replay protection to protect Ethernet frames and prevent attack packets.

#### **Mature IPv6 Features**

• The CloudEngine S5732-H is developed based on the mature, stable VRP and supports IPv4/IPv6 dual stacks, IPv6 routing protocols (RIPng, OSPFv3, BGP4+, and IS-IS for IPv6). With these IPv6 features, the CloudEngine S5732-H can be deployed on a pure IPv4 network, a pure IPv6 network, or a shared IPv4/IPv6 network, helping achieve IPv4-to-IPv6 transition.

#### Intelligent Stack (iStack)

• The CloudEngine S5732-H supports the iStack function that combines multiple switches into a logical switch. Member switches in a stack implement redundancy backup to improve device reliability and use inter-device link aggregation to improve link reliability. iStack provides high network scalability. You can increase a stack's ports, bandwidth, and processing capacity by simply adding member switches. iStack also simplifies device configuration and management. After a stack is set up, up to nine physical switches can be virtualized into one logical device. You can log in to any member switch in the stack to manage all the member switches in the stack.

Note: When uplink 25GE ports work in stack mode, they can be used only with 25GE high-speed cables, 25GE optical modules and patch cords, or SFP28 AOC cable. They do not support 10GE stack cables (including high-speed cable, dedicated stack cable, optical modules and patch cords or AOC cable).

#### **VXLAN Features**

- VXLAN is used to construct a Unified Virtual Fabric(UVF). As such, multiple service networks or tenant networks can be deployed on the same physical network, and service and tenant networks are isolated from each other. This capability truly achieves 'one network for multiple purposes'. The resulting benefits include enabling data transmission of different services or customers, reducing the network construction costs, and improving network resource utilization.
- The CloudEngine S5732-H series switches are VXLAN-capable and allow centralized and distributed VXLAN gateway deployment modes. These switches also support the BGP EVPN protocol for dynamically establishing VXLAN tunnels and can be configured using NETCONF/YANG.

#### **Intelligent O&M**

- The CloudEngine S5732-H provides telemetry technology to collect device data in real time and send the data to Huawei campus network analyzer CampusInsight. The CampusInsight analyzes network data based on the intelligent fault identification algorithm, accurately displays the real-time network status, effectively demarcates and locates faults in a timely manner, and identifies network problems that affect user experience, accurately guaranteeing user experience.
- The CloudEngine S5732-H supports a variety of intelligent O&M features for audio and video services, including the enhanced Media Delivery Index (eMDI). With this eDMI function, the switch can function as a monitored node to periodically

conduct statistics and report audio and video service indicators to the CampusInsight platform. In this way, the CampusInsight platform can quickly demarcate audio and video service quality faults based on the results of multiple monitored nodes.

#### **PoE Function**

- **Perpetual PoE**: When a PoE switch is warm rebooting (Don't turn PSE switch power off), for example, reboot upon the software upgrade, the power supply to PDs is not interrupted. This capability ensures that PDs are not powered off during the switch warm reboot.
- Fast PoE: PoE switches can supply power to PDs within seconds after they are powered on. This is different from common switches that generally take 1 to 3 minutes to start to supply power to PDs. When a PoE switch reboots due to a power failure, the PoE switch continues to supply power to the PDs immediately after being powered on without waiting until it finishes reboot. This greatly shortens the power failure time of PDs.

#### **Intelligent Upgrade**

- Switches support the intelligent upgrade feature. Specifically, switches obtain the version upgrade path and download the newest version for upgrade from the Huawei Online Upgrade Platform (HOUP). The entire upgrade process is highly automated and achieves one-click upgrade. In addition, preloading the version is supported, which greatly shortens the upgrade time and service interruption time.
- The intelligent upgrade feature greatly simplifies device upgrade operations and makes it possible for the customer to upgrade the version independently. This greatly reduces the customer's maintenance costs. In addition, the upgrade policies on the HOUP platform standardize the upgrade operations, which greatly reduces the risk of upgrade failures.

#### **Big Data Security Collaboration**

- The CloudEngine S5732-H switches use NetStream to collect campus network data and then report such data to the Huawei HiSec Insight. The purposes of doing so are to detect network security threats, display the security posture across the entire network, and enable automated or manual response to security threats. The HiSec Insight delivers the security policies to the iMaster NCE-Campus. The iMaster NCE-Campus then delivers such policies to switches that will handle security events accordingly. All these ensure campus network security.
- The CloudEngine S5732-H supports Encrypted Communication Analytics(ECA). It uses built-in ECA probes to extract characteristics of encrypted streams based on NetStream sampling and Service Awareness(SA), generates metadata, and reports the metadata to HiSec Insight. The HiSec Insight uses the AI algorithm to train the traffic model and compare characteristics of extracted encrypted traffic to identify malicious traffic. The HiSec Insight displays detection results on the GUI, provides threat handling suggestions, and automatically isolates threats with the iMaster NCE-Campus to ensure campus network security.
- The CloudEngine S5732-H supports deception. It functions as a sensor to detect threats such as IP address scanning and port scanning on a network and lures threat traffic to the honeypot for further checks. The honeypot performs in-depth interaction with the initiator of the threat traffic, records various application-layer attack methods of the initiator, and reports security logs to the HiSec Insight. The HiSec Insight analyzes security logs. If the HiSec Insight determines that the suspicious traffic is an attack, it generates an alarm and provides handling suggestions. After the administrator confirms the alarm, the HiSec Insight delivers a policy to the iMaster NCE-Campus. The iMaster NCE-Campus delivers the policy to the switch for security event processing, ensuring campus network security.

#### **Open Programmability System(OPS)**

• Open Programmability System(OPS) is an open programmable system based on the Python language. IT administrators can program the O&M functions of a switch through Python scripts to quickly innovate functions and implement intelligent O&M.

# Licensing

#### **IDN One Software**

CloudEngine S5732-H supports both the traditional feature-based licensing mode and the latest Huawei IDN One Software (N1 mode for short) licensing mode. The N1 mode is ideal for deploying Huawei CloudCampus Solution in the on-premises scenario, as it greatly enhances the customer experiences in purchasing and upgrading software services with simplicity.

#### Software Package Features in N1 Mode

Switch Functions	N1 Basic Software	N1 Foundation Software Package	N1 Advanced Software Package
Basic network functions:  Layer 2 functions, IPv4, IPv6, MPLS, SVF, and others  Note: For details, see the Service Features	1	٧	٧
Basic network automation based on the iMaster NCE-Campus:	×	<b>V</b>	√
Basic automation: Plug-and-play, SSID, and AP group management			
Basic monitoring: Application visualization			
NE management: Image and topology management and discovery			
<ul> <li>WLAN enhancement: Roaming and optimization for up to 128 APs</li> </ul>			
User access authentication,			
Advanced network automation and intelligent O&M: VXLAN, free mobility, and CampusInsight basic functions	×	×	V

# **Product Specifications**

## **Functions and Features**

Except for special instructions, the following features are supported by CloudEngine S5732-H with N1 basic software.

Function and feature metrics for the CloudEngine S5732-H series

Function and Fea	ature	Description	CloudEngine S5732-H Series
Ethernet features	Ethernet basics	Full-duplex, half-duplex, and autonegotiation	Yes
		Rate auto-negotiation on an interface	Yes
		Flow control on an interface	Yes
		Jumbo frames	Yes
		Link aggregation	Yes
		Load balancing among links of a trunk	Yes
		Transparent transmission of Layer 2 protocol packets	Yes
		Device Link Detection Protocol (DLDP)	Yes
		Link Layer Discovery Protocol (LLDP)	Yes
	Link Layer Discovery Protocol-Media Endpoint Discovery (LLDP-MED)	Yes	
		Interface isolation	Yes
		Broadcast traffic suppression on an	Yes

Function and Fea	nture	Description	CloudEngine S5732-H Series
		interface	
		Multicast traffic suppression on an interface	Yes
		Unknown unicast traffic suppression on an interface	Yes
		VLAN broadcast traffic suppression	Yes
		VLAN multicast traffic suppression	Yes
		VLAN unknown unicast traffic suppression	Yes
	VLAN	VLAN specification	4094
		VLANIF interface specification	1024
		Access mode	Yes
		Trunk mode	Yes
		Hybrid mode	Yes
		QinQ mode	Yes
		Default VLAN	Yes
		VLAN assignment based on interfaces	Yes
		VLAN assignment based on protocols	Yes
		VLAN assignment based on IP subnets	Yes
		VLAN assignment based on MAC addresses	Yes
		VLAN assignment based on MAC address + IP address	Yes
		VLAN assignment based on MAC address + IP address + interface number	Yes
		Adding double VLAN tags to packets based on interfaces	Yes
		Super-VLAN	Yes
		Super-VLAN specification	256
		Sub-VLAN	Yes
		Sub-VLAN specification	1K
		VLAN mapping	Yes
		Selective QinQ	Yes
		MUX VLAN	Yes
		Voice VLAN	Yes
		Guest VLAN	Yes
	GVRP	GARP	Yes
		GVRP	Yes
	VCMP	VCMP	Yes

Function and Feature		Description	CloudEngine S5732-H Series
	MAC	MAC address	128K
		Automatic learning of MAC addresses	Yes
		Automatic aging of MAC addresses	Yes
		Static, dynamic, and blackhole MAC address entries	Yes
		Interface-based MAC address learning limiting	Yes
		Sticky MAC	Yes
		MAC address flapping detection	Yes
		Configuring MAC address learning priorities for interfaces	Yes
		MAC address spoofing defense	Yes
		Port bridge	Yes
	ARP	Static ARP	Yes
		Dynamic ARP	Yes
		ARP entry	140K
		ARP aging detection	Yes
		Intra-VLAN proxy ARP	Yes
		Inter-VLAN proxy ARP	Yes
		Routed proxy ARP	Yes
		Multi-egress-interface ARP	Yes
Ethernet loop	MSTP	STP	Yes
protection		RSTP	Yes
		MSTP	Yes
		VBST	Yes
		BPDU protection	Yes
		Root protection	Yes
		Loop protection	Yes
		Defense against TC BPDU attacks	Yes
	Loopback detection	Loop detection on an interface	Yes
	SEP	SEP	Yes
	Smart Link	Smart Link	Yes
		Smart Link multi-instance	Yes
		Monitor Link	Yes
	RRPP	RRPP	Yes

Function and Feature		Description	CloudEngine S5732-H Series
		Single RRPP ring	Yes
		Tangent RRPP ring	Yes
		Intersecting RRPP ring	Yes
		Hybrid networking of RRPP rings and other ring networks	Yes
	ERPS	G.8032 v1	Yes
		G.8032 v2	Yes
		ERPS semi-ring topology	Yes
		ERPS closed-ring topology	Yes
IPv4/IPv6	IPv4 and unicast	IPv4 static routing	Yes
forwarding	routing	VRF	Yes
		DHCP client	Yes
		DHCP server	Yes
		DHCP relay	Yes
		DHCP policy VLAN	Yes
		URPF check	Yes
		Routing policies	Yes
		IPv4 routes	192K
		RIPv1	Yes
		RIPv2	Yes
		OSPF	Yes
		BGP	Yes
		MBGP	Yes
		IS-IS	Yes
		Policy-based routing (PBR)	Yes
	Multicast routing	IGMPv1/v2/v3	Yes
	features	PIM-DM	Yes
		PIM-SM	Yes
		MSDP	Yes
		IPv4 multicast routes	64K
		IPv6 multicast routes	4K
		Multicast routing policies	Yes
		RPF	Yes
	IPv6 features	IPv6 protocol stack	Yes
		ND	Yes

Function and Fea	ature	Description	CloudEngine S5732-H Series
		ND entry	80K
		ND snooping	Yes
		DHCPv6 snooping	Yes
		RIPng	Yes
		DHCPv6 server	Yes
		DHCPv6 relay	Yes
		OSPFv3	Yes
		BGP4+	Yes
		IS-IS for IPv6	Yes
		IPv6 routes	80K
		VRRP6	Yes
		MLDv1/v2	Yes
		PIM-DM for IPv6	Yes
		PIM-SM for IPv6	Yes
	IPv6 transition technology	IPv6 manual tunneling	Yes
Layer 2 multicast	-	IGMPv1/v2/v3 snooping	Yes
features		IGMP snooping proxy	Yes
		MLD snooping	Yes
		Multicast traffic suppression	Yes
		Inter-VLAN multicast replication	Yes
MPLS & VPN	MPLS basic	LDP protocol	Yes
	functions	Double MPLS labels	Yes
		Mapping from 802.1p priorities to EXP priorities in MPLS packets	Yes
		Mapping from DSCP priorities to EXP priorities in MPLS packets	Yes
	MPLS TE	MPLS-TE tunnel establishment	Yes
		MPLS-TE tunnel specification	256
		MPLS-TE protection group	Yes
	VPN	MCE	Yes
		GRE tunneling	Yes
		GRE tunnel specification	512
		VLL	Yes
		PWE3	Yes
		VPLS	Yes

Function and Fea	ature	Description	CloudEngine S5732-H Series
		MPLS L3VPN	Yes
		IPSec Efficient VPN	Yes
Device reliability	BFD	Single-hop BFD	Yes
		BFD for static routes	Yes
		BFD for OSPF	Yes
		BFD for IS-IS	Yes
		BFD for BGP	Yes
		BFD for PIM	Yes
		BFD for VRRP	Yes
	Stacking	Service interface-based stacking	Yes
		Maximum number of stacked devices	9
		Stack bandwidth (Bidirectional)	800Gbps(MAX)
	VRRP	VRRP standard protocol	Yes
Ethernet OAM	EFM (802.3ah)	Automatic discovery of links	Yes
		Link fault detection	Yes
		Link troubleshooting	Yes
		Remote loopback	Yes
	CFM (802.1ag)  OAM association	Software-level CCM	Yes
		802.1ag MAC ping	Yes
		802.1ag MAC trace	Yes
		Association between 802.1ag and 802.3ah	Yes
	Y.1731	Unidirectional delay and jitter measurement	Yes
		Bidirectional delay and jitter measurement	Yes
QoS features	Traffic classification	Traffic classification based on ACLs	Yes
		Matching the simple domains of packets	Yes
	Traffic behavior	Traffic filtering	Yes
		Traffic policing (CAR)	Yes
		Modifying the packet priorities	Yes
		Modifying the simple domains of packets	Yes
		Modifying the packet VLANs	Yes
	Traffic shaping	Traffic shaping on an egress interface	Yes
		Traffic shaping on queues on an interface	Yes
	Congestion avoidance	Weighted Random Early Detection (WRED) on queues	Yes
		Tail drop	Yes

Function and Fea	ature	Description	CloudEngine S5732-H Series
	Congestion management	Priority Queuing (PQ)	Yes
		Weighted Deficit Round Robin (WDRR)	Yes
		PQ+WDRR	Yes
		Weighted Round Robin (WRR)	Yes
		PQ+WRR	Yes
ACL	Packet filtering at	Basic IPv4 ACL	Yes
	Layer 2 to Layer 4	Advanced IPv4 ACL	Yes
		Basic IPv6 ACL	Yes
		Advanced IPv6 ACL	Yes
		Layer 2 ACL	Yes
		User group ACL	Yes
		User-defined ACL	Yes
Configuration and maintenance	Login and configuration	Command line interface (CLI)-based configuration	Yes
	management	Console terminal service	Yes
		Telnet terminal service	Yes
		SSH v1.5	Yes
		SSH v2.0	Yes
		SNMP-based NMS for unified configuration	Yes
		Web page-based configuration and management	Yes
		EasyDeploy (client)	Yes
		EasyDeploy (commander)	Yes
		SVF	Yes
		Cloud management	Yes
		OPS	Yes
	File system	Directory and file management	Yes
		File upload and download	Yes
	Monitoring and	Deception	Yes
1	maintenance	ECA	Yes
		eMDI	Yes
		Hardware monitoring	Yes
		Log information output	Yes
		Alarm information output	Yes
		Debugging information output	Yes

Function and Feature		Description	CloudEngine S5732-H Series
		Port mirroring	Yes
		Flow mirroring	Yes
		Remote mirroring	Yes
		Energy saving	Yes
	Version upgrade	Version upgrade	Yes
		Version rollback	Yes
Security	ARP security	ARP packet rate limiting	Yes
		ARP anti-spoofing	Yes
		Association between ARP and STP	Yes
		ARP gateway anti-collision	Yes
		Dynamic ARP Inspection (DAI)	Yes
		Static ARP Inspection (SAI)	Yes
		Egress ARP Inspection (EAI)	Yes
	IP security	ICMP attack defense	Yes
		IPSG for IPv4	Yes
	Local attack defense	IPSG user capacity	3000
		IPSG for IPv6	Yes
		IPSGv6 user capacity	1500
		CPU attack defense	Yes
	MFF	MFF	Yes
	DHCP snooping	DHCP snooping	Yes
		Option 82 function	Yes
		Dynamic rate limiting for DHCP packets	Yes
	Attack defense	Defense against malformed packet attacks	Yes
		Defense against UDP flood attacks	Yes
		Defense against TCP SYN flood attacks	Yes
		Defense against ICMP flood attacks	Yes
		Defense against packet fragment attacks	Yes
		Local URPF	Yes
User access and	AAA	Local authentication	Yes
authentication		Local authorization	Yes
		RADIUS authentication	Yes
		RADIUS authorization	Yes
		RADIUS accounting	Yes

Function and Fea	nture	Description	CloudEngine S5732-H Series
		HWTACACS authentication	Yes
		HWTACACS authorization	Yes
		HWTACACS accounting	Yes
	NAC	802.1X authentication	Yes
		MAC address authentication	Yes
		Portal authentication	Yes
		Hybrid authentication	Yes
	Policy association	Functioning as the control device	Yes
Network	-	Ping	Yes
management		Tracert	Yes
		NQA	Yes
		NTP	Yes
		iPCA	Yes
		Smart Application Control (SAC)	Yes
		NetStream	Yes
		SNMP v1	Yes
		SNMP v2c	Yes
		SNMP v3	Yes
		НТТР	Yes
		HTTPS	Yes
		RMON	Yes
		RMON2	Yes
		NETCONF/YANG	Yes
WLAN	-	AP management	Yes
		Number of managed APs	1,024
		Radio management	Yes
		WLAN service management	Yes
		WLAN QoS	Yes
		WLAN security	Yes
		WLAN user management	Yes
VXLAN	-	VXLAN Layer 2 gateway	Yes, require additional license
		VXLAN Layer 3 gateway	Yes, require additional license
		Centralized gateway	Yes, require additional license
		Distributed gateway	Yes, require additional license

Function and Feature		Description	CloudEngine S5732-H Series
		BGP-EVPN	Yes, require additional license
		BGP-EVPN neighbor capacity	256, require additional license
Interoperability -	-	VLAN-based Spanning Tree (VBST)	Yes
		Link-type Negotiation Protocol (LNP)	Yes
		VLAN Central Management Protocol (VCMP)	Yes

#### □ NOTE

This content is applicable only to regions outside mainland China. Huawei reserves the right to interpret this content.

# **Hardware Specifications**

The following table lists the hardware specifications of the CloudEngine S5732-H.

Hardware specifications of CloudEngine S5732-H models

Item		CloudEngine S5732-H48XUM2CC	
Physical specifications	Dimensions (H x W x D, mm)	43.6 x 442 x 420	
	Chassis height	1U	
	Chassis weight (including packaging)	8.2kg	
Fixed port	Multi-GE port	24	
	10GE SFP+ port	24	
	25GE SFP28 port	4, can work at 10Gbps or 1Gbps	
	40GE QSFP+ port*	2, Support 4*10G SFP+ ports with breakout cable	
	100GE QSFP28 port*	2, support 4*25G SFP28 ports with breakout cable	
Extended slot	One extended slot, support 8 x 25GE SFI	One extended slot, support 8 x 25GE SFP28, 8 x 10GE SFP+** cards	
Management port	ETH port	Supported	
	Console port (RJ45)	Supported	
	USB port	USB 2.0	
CPU	Frequency	1.4 GHz	
	Cores	4	
Storage	Memory (RAM)	4 GB	
	Flash memory	2 GB	
Power supply system	Power supply type	<ul> <li>600 W PoE AC (pluggable)</li> <li>1000 W PoE AC (pluggable)</li> <li>1000 W PoE DC (pluggable)</li> </ul>	
	Rated voltage range	<ul> <li>AC input (600 W/1000 W PoE AC): 100 V AC to 130 V AC, 200 V AC to 240 V AC, 50/60 Hz</li> <li>High-Voltage DC input: 240 V DC</li> </ul>	

Item		CloudEngine S5732-H48XUM2CC
		<ul> <li>DC input (1000 W PoE DC): -48 VDC to -60 V DC</li> </ul>
	Maximum voltage range	<ul> <li>AC input(600 W/1000 W PoE AC ): 90 V AC to 290 V AC, 45 Hz to 65 Hz</li> </ul>
		<ul> <li>High-Voltage DC input: 190 V DC to 290 V DC</li> </ul>
		<ul> <li>DC input(1000 W PoE DC): -38.4 V DC to - 72 V DC</li> </ul>
	Maximum power consumption	<ul> <li>338 W (without PD)</li> <li>1980 W (with PD, PD power consumption of 1440 W)</li> </ul>
	Power consumption in the case of 30% traffic load <sup>1</sup>	231 W
	Power consumption in the case of 100% traffic load <sup>1</sup>	238 W
	Minimum power consumption	140 W
Heat dissipation system	Heat dissipation mode	Air-cooled heat dissipation and intelligent fan speed adjustment
	Number of fan modules	2
	Airflow	Air flows in from the front side and exhausts from the rear panel.
	Maximum heat dissipation of the device	POE: 6981.157
	(BTU/hour)	non PoE: 1153.29
Environment parameters	Long-term operating temperature	• 0-1800 m: -5°C to 45°C
		<ul> <li>1800-5000 m: The operating temperature decreases 1°C every time the altitude increases 220 m.</li> </ul>
	Storage temperature	-40°C to +70°C
	Relative humidity	5%–95% (non-condensing)
	Operating altitude	5000 m
	Noise under normal temperature (sound power)	63.1 dB (A)
	Noise under high temperature (sound power)	77 dB (A)
	Noise under normal temperature (sound pressure)	50.34 dB (A)
	Surge protection specification (power port)	<ul> <li>±6 kV in differential mode</li> <li>±6 kV in common mode</li> </ul>
Reliability	MTBF (year) <sup>2</sup>	32.38
	MTTR (hour)	3.66
	Availability	> 0.99999
Certification	- I	EMC certification

Item	CloudEngine S5732-H48XUM2CC
	Safety certification
	Manufacturing certification
	For details about certifications, see the section Safety and Regulatory Compliance.

\*Note: The 2\*40GE and 2\*100GE uplink ports share physical ports. When the ports work at 2\*100GE, the four 25GE ports on the front panel cannot be used. When the ports work at 2\*40GE, the four 25GE ports on the front panel can be used.

\*\*Note: The 8\*10GE SFP+ subcard works as 8\*10GE SFP+ by default, and can be changed to 2\*25GE SFP28 as required.

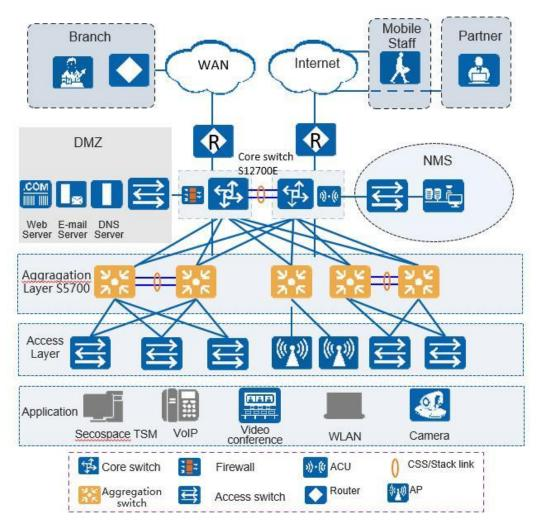
#### □ NOTE

- 1: The power consumption under different load conditions is calculated according to the ATIS standard. Additionally, the EEE function is enabled and there is no PoE power output.
- 2: The reliability parameter values are calculated based on the typical configuration of the device. The parameter values vary according to the modules configured by the customer.

# **Networking and Applications**

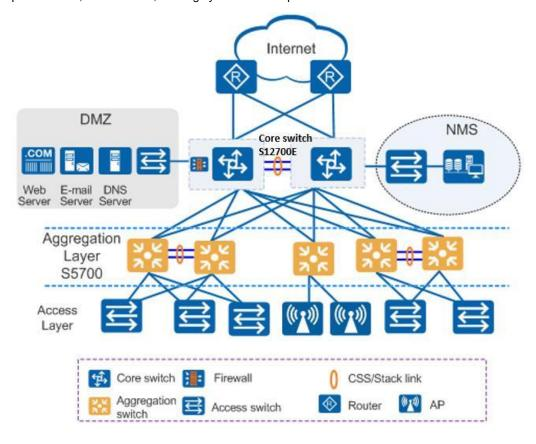
#### **Large-Scale Enterprise Campus Network**

CloudEngine S5732-H series switches can be deployed at the access layer of a campus network to build a high-performance and highly reliable enterprise network.



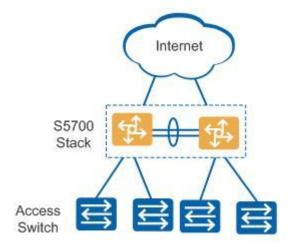
#### **Small- or Medium-scale Enterprise Campus Network**

CloudEngine S5732-H series switches can be deployed at the aggregation layer of a campus network to build a high-performance, multi-service, and highly reliable enterprise network.



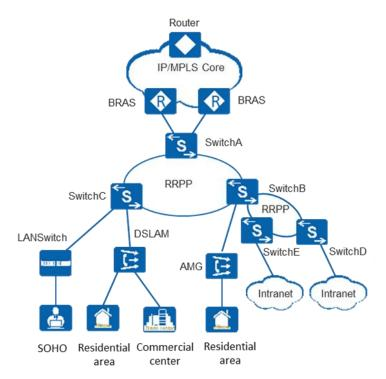
#### **Small-scale Enterprise Campus Network**

With powerful aggregation and routing capabilities of CloudEngine S5732-H series switches make them suitable for use as core switches in a small-scale enterprise network. Two or more S5732-H switches use iStack technology to ensure high reliability. They provide a variety of access control policies to achieve centralized management and simplify configuration.



#### **Application on a MAN**

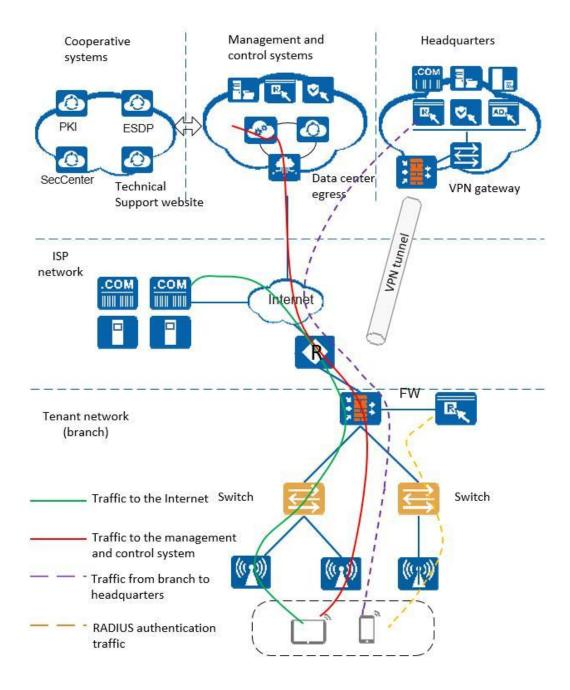
CloudEngine S5732-H series switches can be deployed at the access layer of a MAN(Metropolitan Area Network) to build a high-performance, multi-service, and highly reliable ISP MAN network.



#### **Application in Public Cloud**

CloudCampus Solution is a network solution suite based on Huawei public cloud. CloudEngine S5732-H series switches can be located at the access layer.

The switches are plug-and-play. They go online automatically after being powered on and connected with network cables, without the need for complex configurations. The switches can connect to the management and control system(iMaster NCE-Campus for switches running V200R019C10 and later versions), and use bidirectional certificate authentication to ensure management channel security. The switches provide the NETCONF and YANG interfaces, through which the management and control system delivers configurations to them. In addition, remote maintenance and fault diagnosis can be performed on the management and control system.



# **Safety and Regulatory Compliance**

The following table lists the safety and regulatory compliance of the CloudEngine S5732-H.

Safety and regulatory compliance of the CloudEngine S5732-H series

Certification Category	Description
Safety	<ul> <li>IEC 60950-1</li> <li>EN 60950-1/A11/A12</li> <li>UL 60950-1</li> <li>CSA C22.2 No 60950-1</li> <li>AS/NZS 60950.1</li> <li>CNS 14336-1</li> <li>IEC60825-1</li> </ul>
	• IEC60825-2

Certification Category	Description
	• EN60825-1
	• EN60825-2
Electromagnetic Compatibility (EMC)	CISPR22 Class A
	CIPPR24
	EN55022 Class A
	• EN55024
	ETSI EN 300 386 Class A
	CFR 47 FCC Part 15 Class A
	ICES 003 Class A
	AS/NZS CISPR22 Class A
	VCCI Class A
	• IEC61000-4-2
	• ITU-T K 20
	• ITU-T K 21
	• ITU-T K 44
	• CNS13438
Environment	• RoHS
	• REACH
	• WEEE

#### □ NOTE

- EMC: electromagnetic compatibility
- CISPR: International Special Committee on Radio Interference
- EN: European Standard
- ETSI: European Telecommunications Standards Institute
- CFR: Code of Federal Regulations
- FCC: Federal Communication Commission
- IEC: International Electrotechnical Commission
- AS/NZS: Australian/New Zealand Standard
- VCCI: Voluntary Control Council for Interference
- UL: Underwriters Laboratories
- CSA: Canadian Standards Association
- IEEE: Institute of Electrical and Electronics Engineers
- RoHS: restriction of the use of certain hazardous substances
- REACH: Registration Evaluation Authorization and Restriction of Chemicals
- WEEE: Waste Electrical and Electronic Equipment

# **MIB and Standards Compliance**

## Supported MIBs

The following table lists the MIBs supported by the CloudEngine S5732-H.

MIBs supported by the CloudEngine S5732-H series

Category	мів
Public MIB	BRIDGE-MIB

Category	MIB
	DISMAN-NSLOOKUP-MIB
	DISMAN-PING-MIB
	DISMAN-TRACEROUTE-MIB
	ENTITY-MIB
	EtherLike-MIB
	• IF-MIB
	IP-FORWARD-MIB
	IPv6-MIB
	• LAG-MIB
	LLDP-EXT-DOT1-MIB
	LLDP-EXT-DOT3-MIB
	LLDP-MIB
	MPLS-FTN-STD-MIB
	MPLS-L3VPN-STD-MIB
	MPLS-LDP-GENERIC-STD-MIB
	MPLS-LDP-STD-MIB
	MPLS-LSR-STD-MIB
	MPLS-TE-STD-MIB
	NOTIFICATION-LOG-MIB
	NQA-MIB
	OSPF-TRAP-MIB
	P-BRIDGE-MIB
	Q-BRIDGE-MIB
	RFC1213-MIB
	RIPv2-MIB
	RMON2-MIB
	RMON-MIB
	SAVI-MIB
	SNMP-FRAMEWORK-MIB
	SNMP-MPD-MIB
	SNMP-NOTIFICATION-MIB
	SNMP-TARGET-MIB
	SNMP-USER-BASED-SM-MIB
	SNMPv2-MIB
	TCP-MIB
	UDP-MIB
Huawei-proprietary MIB	HUAWEI-AAA-MIB
	HUAWEI-ACL-MIB
	HUAWEI-ALARM-MIB
	HUAWEI-ALARM-RELIABILITY-MIB
	HUAWEI-BASE-TRAP-MIB
	HUAWEI-BRAS-RADIUS-MIB
	HUAWEI-BRAS-SRVCFG-EAP-MIB
	HUAWEI-BRAS-SRVCFG-STATICUSER-MIB

Category	мів
	HUAWEI-CBQOS-MIB
	HUAWEI-CDP-COMPLIANCE-MIB
	HUAWEI-CONFIG-MAN-MIB
	HUAWEI-CPU-MIB
	HUAWEI-DAD-TRAP-MIB
	HUAWEI-DC-MIB
	HUAWEI-DATASYNC-MIB
	HUAWEI-DEVICE-MIB
	HUAWEI-DHCPR-MIB
	HUAWEI-DHCPS-MIB
	HUAWEI-DHCP-SNOOPING-MIB
	HUAWEI-DIE-MIB
	HUAWEI-DNS-MIB
	HUAWEI-DLDP-MIB
	HUAWEI-ELMI-MIB
	HUAWEI-ERPS-MIB
	HUAWEI-ERRORDOWN-MIB
	HUAWEI-ENERGYMNGT-MIB
	HUAWEI-EASY-OPERATION-MIB
	HUAWEI-ENTITY-EXTENT-MIB
	HUAWEI-ENTITY-TRAP-MIB
	HUAWEI-ETHARP-MIB
	HUAWEI-ETHOAM-MIB
	HUAWEI-FLASH-MAN-MIB
	HUAWEI-FWD-RES-TRAP-MIB
	HUAWEI-GARP-APP-MIB
	HUAWEI-GTSM-MIB
	HUAWEI-HGMP-MIB
	HUAWEI-HWTACACS-MIB
	HUAWEI-IF-EXT-MIB
	HUAWEI-INFOCENTER-MIB
	HUAWEI-IPPOOL-MIB
	HUAWEI-IPV6-MIB
	HUAWEI-ISOLATE-MIB
	HUAWEI-L2IF-MIB
	HUAWEI-L2MAM-MIB
	HUAWEI-L2VLAN-MIB
	HUAWEI_LDT-MIB
	HUAWEI-LLDP-MIB
	HUAWEI-MAC-AUTHEN-MIB
	HUAWEI-MEMORY-MIB
	• HUAWEI-MFF-MIB
	HUAWEI-MFLP-MIB
	HUAWEI-MSTP-MIB
	HUAWEI-BGP-VPN-MIB

Category	MIB
	HUAWEI-CCC-MIB
	HUAWEI-MULTICAST-MIB
	HUAWEI-NAP-MIB
	HUAWEI-NTPV3-MIB
	HUAWEI-PERFORMANCE-MIB
	HUAWEI-PORT-MIB
	HUAWEI-PORTAL-MIB
	HUAWEI-QINQ-MIB
	HUAWEI-RIPv2-EXT-MIB
	HUAWEI-RM-EXT-MIB
	HUAWEI-RRPP-MIB
	HUAWEI-SECURITY-MIB
	HUAWEI-SEP-MIB
	HUAWEI-SNMP-EXT-MIB
	HUAWEI-SSH-MIB
	HUAWEI-STACK-MIB
	HUAWEI-SWITCH-L2MAM-EXT-MIB
	HUAWEI-SWITCH-SRV-TRAP-MIB
	HUAWEI-SYS-MAN-MIB
	HUAWEI-TCP-MIB
	HUAWEI-TFTPC-MIB
	HUAWEI-TRNG-MIB
	HUAWEI-XQOS-MIB

# **Standard Compliance**

The following table lists the standards that the CloudEngine S5732-H complies with.

Standard compliance list of the CloudEngine S5732-H series

Standard Organization	Standard or Protocol
IETF	RFC 768 User Datagram Protocol (UDP)     RFC 700 Internal Control Managers Protocol (IOMP)
	RFC 792 Internet Control Message Protocol (ICMP)
	RFC 793 Transmission Control Protocol (TCP)
	RFC 826 Ethernet Address Resolution Protocol (ARP)
	RFC 854 Telnet Protocol Specification
	RFC 951 Bootstrap Protocol (BOOTP)
	RFC 959 File Transfer Protocol (FTP)
	RFC 1058 Routing Information Protocol (RIP)
	RFC 1112 Host extensions for IP multicasting
	RFC 1157 A Simple Network Management Protocol (SNMP)
	RFC 1256 ICMP Router Discovery
	RFC 1305 Network Time Protocol Version 3 (NTP)
	RFC 1349 Internet Protocol (IP)
	RFC 1493 Definitions of Managed Objects for Bridges
	RFC 1542 Clarifications and Extensions for the Bootstrap Protocol

tandard Organization	Standard or Protocol
	RFC 1643 Ethernet Interface MIB
	RFC 1757 Remote Network Monitoring (RMON)
	RFC 1901 Introduction to Community-based SNMPv2
	• RFC 1902-1907 SNMP v2
	RFC 1981 Path MTU Discovery for IP version 6
	RFC 2131 Dynamic Host Configuration Protocol (DHCP)
	RFC 2328 OSPF Version 2
	RFC 2453 RIP Version 2
	<ul> <li>RFC 2460 Internet Protocol, Version 6 Specification (IPv6)</li> </ul>
	<ul> <li>RFC 2461 Neighbor Discovery for IP Version 6 (IPv6)</li> </ul>
	RFC 2462 IPv6 Stateless Address Auto configuration
	<ul> <li>RFC 2463 Internet Control Message Protocol for IPv6 (ICMPv6)</li> </ul>
	RFC 2474 Differentiated Services Field (DS Field)
	RFC 2740 OSPF for IPv6 (OSPFv3)
	RFC 2863 The Interfaces Group MIB
	RFC 2597 Assured Forwarding PHB Group
	RFC 2598 An Expedited Forwarding PHB
	RFC 2571 SNMP Management Frameworks
	RFC 2865 Remote Authentication Dial In User Service (RADIUS)
	RFC 3046 DHCP Option82
	<ul> <li>RFC 3376 Internet Group Management Protocol, Version 3 (IGMPv3)</li> </ul>
	RFC 3513 IP Version 6 Addressing Architecture
	RFC 3579 RADIUS Support For EAP
	RFC 4271 A Border Gateway Protocol 4 (BGP-4)
	RFC 4760 Multiprotocol Extensions for BGP-4
	draft-grant-tacacs-02 TACACS+
	RFC 6241 Network Configuration Protocol (NETCONF)
	<ul> <li>RFC 6020 YANG - A Data Modeling Language for the Network Configuration Protocol (NETCONF)</li> </ul>
EE	IEEE 802.1D Media Access Control (MAC) Bridges
	IEEE 802.1p Traffic Class Expediting and Dynamic Multicast Filtering
	IEEE 802.1Q Virtual Bridged Local Area Networks
	IEEE 802.1ad Provider Bridges
	IEEE 802.2 Logical Link Control
	IEEE Std 802.3 CSMA/CD
	IEEE Std 802.3ab 1000BASE-T specification
	IEEE Std 802.3ad Aggregation of Multiple Link Segments
	IEEE Std 802.3ae 10GE WEN/LAN Standard
	IEEE Std 802.3x Full Duplex and flow control
	IEEE Std 802.3z Gigabit Ethernet Standard
	IEEE802.1ax/IEEE802.3ad Link Aggregation
	IEEE 802.3ah Ethernet in the First Mile.
	IEEE 802.1ag Connectivity Fault Management
	IEEE 802.1ab Link Layer Discovery Protocol

Standard Organization	Standard or Protocol
	IEEE 802.1D Spanning Tree Protocol
	IEEE 802.1w Rapid Spanning Tree Protocol
	IEEE 802.1s Multiple Spanning Tree Protocol
	IEEE 802.1x Port based network access control protocol
	IEEE 802.3az Automatic power adjustment on Ethernet interfaces
ITU	ITU SG13 Y.17ethoam
	ITU SG13 QoS control Ethernet-Based IP Access
	ITU-T Y.1731 ETH OAM performance monitor
ISO	ISO 10589 IS-IS Routing Protocol
MEF	MEF 2 Requirements and Framework for Ethernet Service Protection
	MEF 9 Abstract Test Suite for Ethernet Services at the UNI
	MEF 10.2 Ethernet Services Attributes Phase 2
	MEF 11 UNI Requirements and Framework
	MEF 13 UNI Type 1 Implementation Agreement
	MEF 15 Requirements for Management of Metro Ethernet Phase 1 Network Elements
	MEF 17 Service OAM Framework and Requirements
	MEF 20 UNI Type 2 Implementation Agreement
	MEF 23 Class of Service Phase 1 Implementation Agreement
	Xmodem XMODEM/YMODEM Protocol Reference

# **Ordering Information**

The following table lists ordering information of the CloudEngine S5732-H series switches.

Model	Product Description
CloudEngine S5732- H48XUM2CC	S5732-H48XUM2CC (24*100M/1G/2.5G/5G/10G Ethernet ports, 24*10GE SFP+ ports, 4*25GE SFP28 + 2*40GE ports or 2*100GE QSFP28 ports, 1*expansion slot, PoE++, without power module)
S7X08000	8-port 10GE SFP+ interface card
S7Y08000	8-port 25GE/10GE/GE SFP28 interface card
PAC600S56-CB	600 W AC Power Module
PAC1000S56-DB	1000 W AC PoE power module
PAC1000S56-CB	1000 W AC PoE power module
PDC1000S56-CB	1000 W DC PoE power module
FAN-031A-B	Fan module
L-1AP-S57	S57 Series, Wireless Access Controller AP Resource License-1AP
L-VxLAN-S57	S57 Series, VxLAN License, Per Device
N1-S57H-M-Lic	S57XX-H Series Basic SW,Per Device
N1-S57H-M-SnS1Y	S57XX-H Series Basic SW,SnS,Per Device,1Year
N1-S57H-F-Lic	N1-CloudCampus,Foundation,S57XX-H Series,Per Device

Model	Product Description
N1-S57H-F-SnS1Y	N1-CloudCampus,Foundation,S57XX-H Series,SnS,Per Device,1Year
N1-S57H-A-Lic	N1-CloudCampus,Advanced,S57XX-H Series,Per Device
N1-S57H-A-SnS1Y	N1-CloudCampus,Advanced,S57XX-H Series,SnS,Per Device,1Year
N1-S57H-FToA-Lic	N1-Upgrade-Foundation to Advanced,S57XX-H,Per Device
N1-S57H-FToA-SnS1Y	N1-Upgrade-Foundation to Advanced,S57XX-H,SnS,Per Device,1Year
Hybrid cable	1.5mm^2,2mm*1.6mm, Indoor,GDVV-2G.657A2(Bow-type )+2x1.5mm^2(RV),500V,Blue, Black,2 cores,Single mode,9/125
Hybrid cable	1.5mm^2,2mm*1.6mm, Indoor,LSZH,For Europe,GDHH-2G.657A2(Bowtype )+2x1.5mm^2(H07Z-K),450V,Brown,Blue,2 cores,Single mode,9/125"

## **More Information**

For more information about Huawei Campus Switches, visit http://e.huawei.com or contact us in the following ways:

- Global service hotline: http://e.huawei.com/en/service-hotline
- Logging in to the Huawei Enterprise technical support website: http://support.huawei.com/enterprise/
- Sending an email to the customer service mailbox: support\_e@huawei.com

#### Copyright © Huawei Technologies Co., Ltd. 2022. All rights reserved.

No part of this document may be reproduced or transmitted in any form or by any means without prior written consent of Huawei Technologies Co., Ltd.

#### **Trademarks and Permissions**

WHUAWEI and other Huawei trademarks are trademarks of Huawei Technologies Co., Ltd.

All other trademarks and trade names mentioned in this document are the property of their respective holders.

#### Notice

The purchased products, services and features are stipulated by the contract made between Huawei and the customer. All or part of the products, services and features described in this document may not be within the purchase scope or the usage scope. Unless otherwise specified in the contract, all statements, information, and recommendations in this document are provided "AS IS" without warranties, guarantees or representations of any kind, either express or implied.

The information in this document is subject to change without notice. Every effort has been made in the preparation of this document to ensure accuracy of the contents, but all statements, information, and recommendations in this document do not constitute a warranty of any kind, express or implied.

#### Huawei Technologies Co., Ltd.

Address:Huawei Industrial Base Bantian, Longgang Shenzhen 518129 People's Republic of China

Website:e.huawei.com